

2018 FIRE SEASON

Agency Initiative

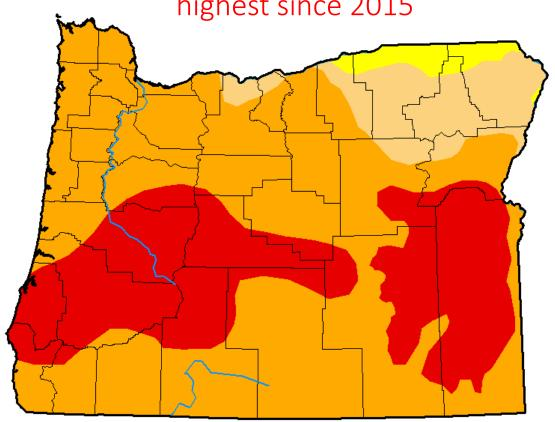
Board of Forestry Retreat October 10, 2018





Drought Monitor

Oregon drought status highest since 2015



Drought Map released: Sept 27, 2018

Intensity:

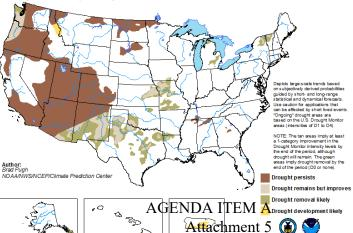


D4 Exceptional Drought

The Drought Monitor focuses on broad-scale conditions. Local conditions may vary. See accompanying text summary for forecast statements.

Seasonal Outlook

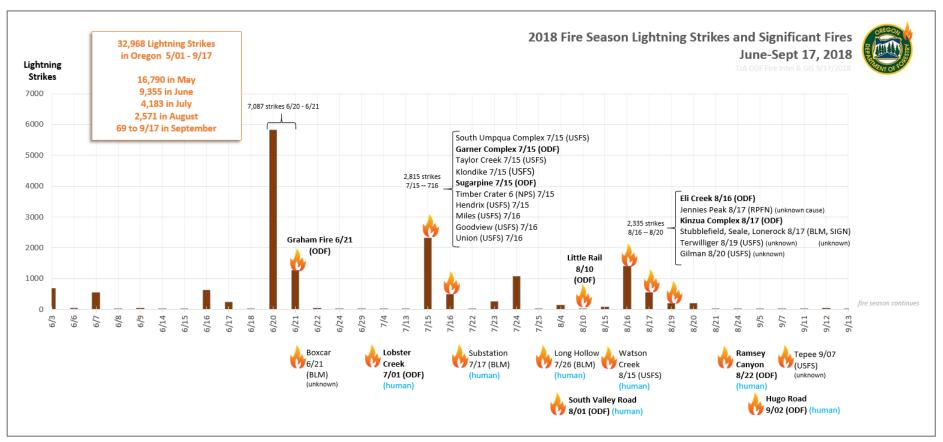
U.S. Seasonal Drought Outlook Valid for September 20 - December 31, 2018 Drought Tendency During the Valid Period Released September 20, 2018



Page 2 of htts://go.usa.gov/3ez73

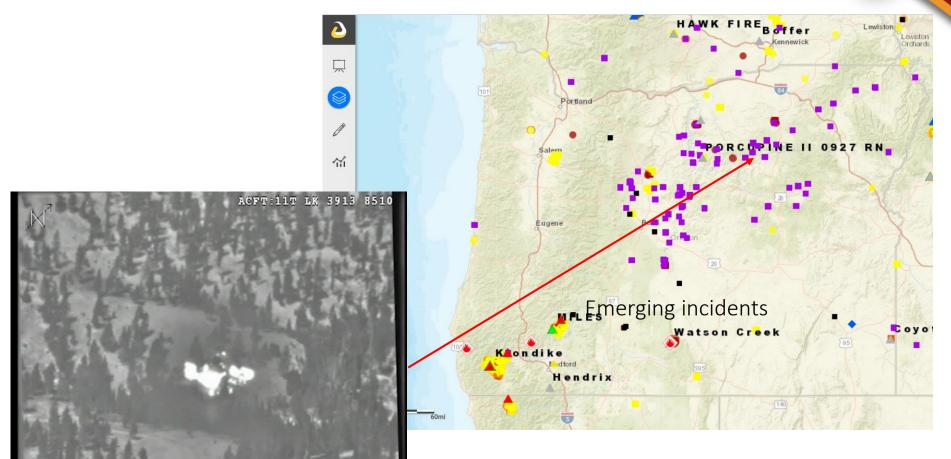
Major lightning events this season: June 20-21, July 15-16, Aug 16-17







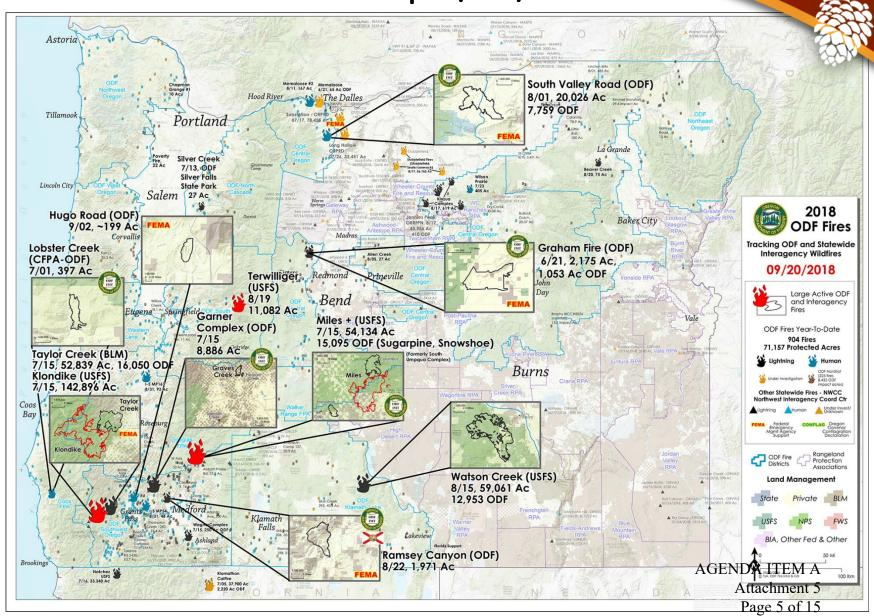




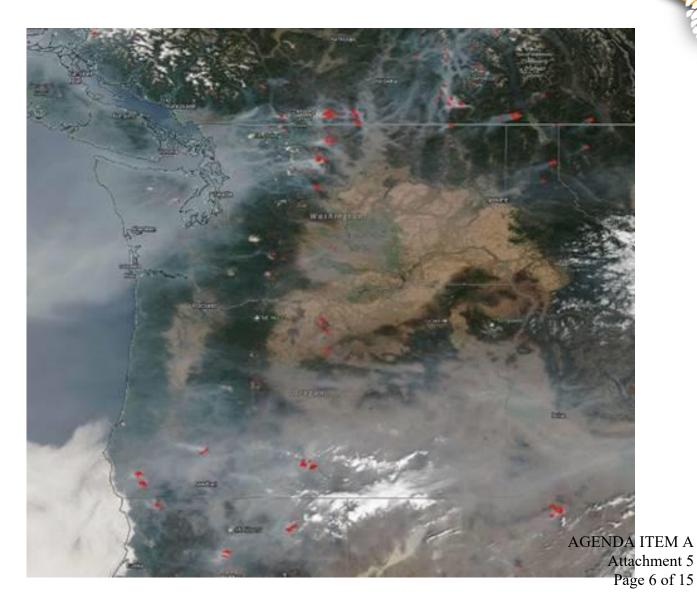
Box Springs Fire spotted by IR flight 8/121 A

Attachment 5
Page 4 of 15

Statewide Fire Season Map 9/20/18



Wildfire Smoke: August 21





Agency Initiative Background



Problem Statement

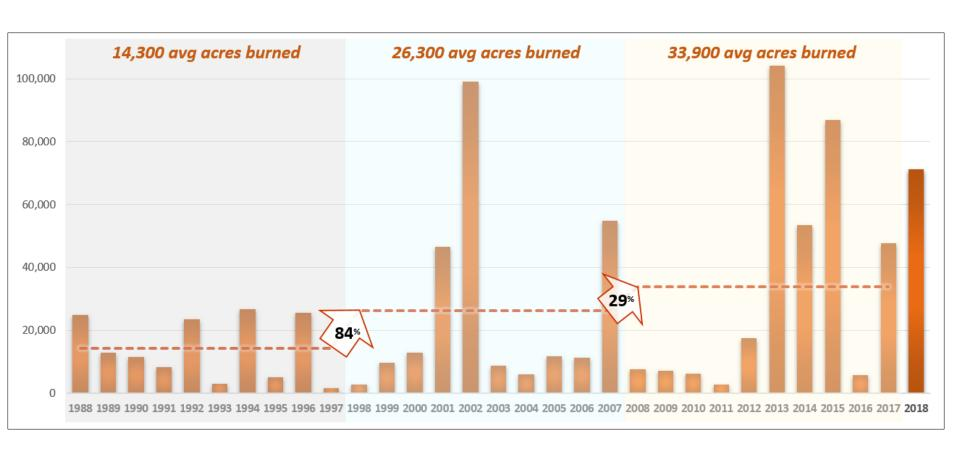
- Oregon is experiencing an increased severity, complexity and duration of fire seasons, which has
- Challenged ODF's ability to respond to the wildfire workload and sustain its other core businesses, while
- Proactively protecting Oregonians, Forests and Communities from wildfire.

Addressing the Challenges

- The Agency is considering an Agency Initiative (Policy Option Package) for possible inclusion in our 2019-2021 request budget.
 - 2016 Fire Program Review (sustainable organization workgroup)
 - 2016 Secretary of State (performance audit)

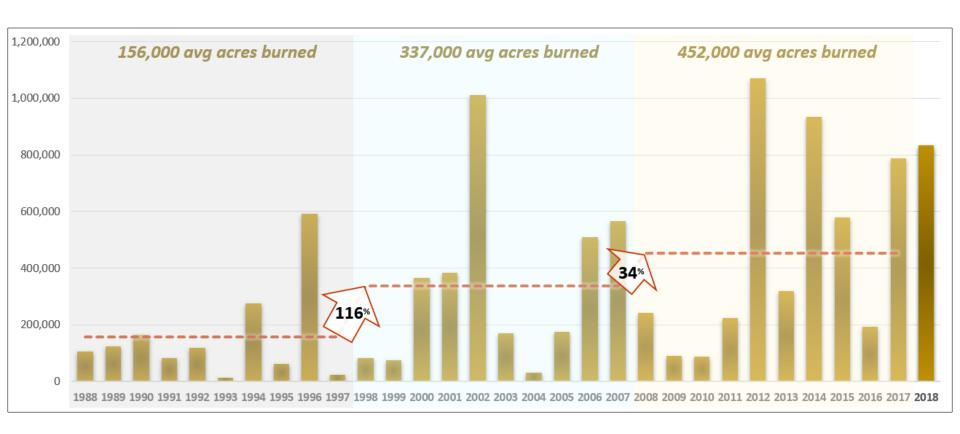








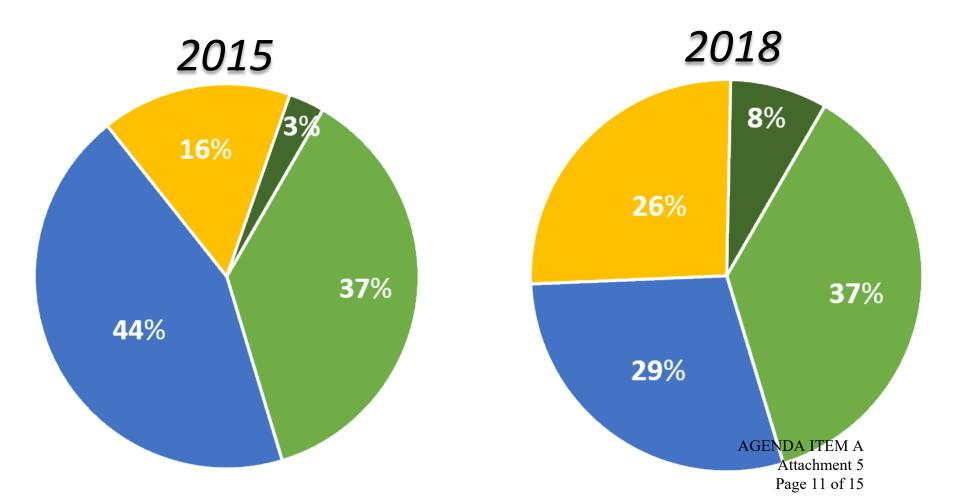




Incident Management Team Personnel

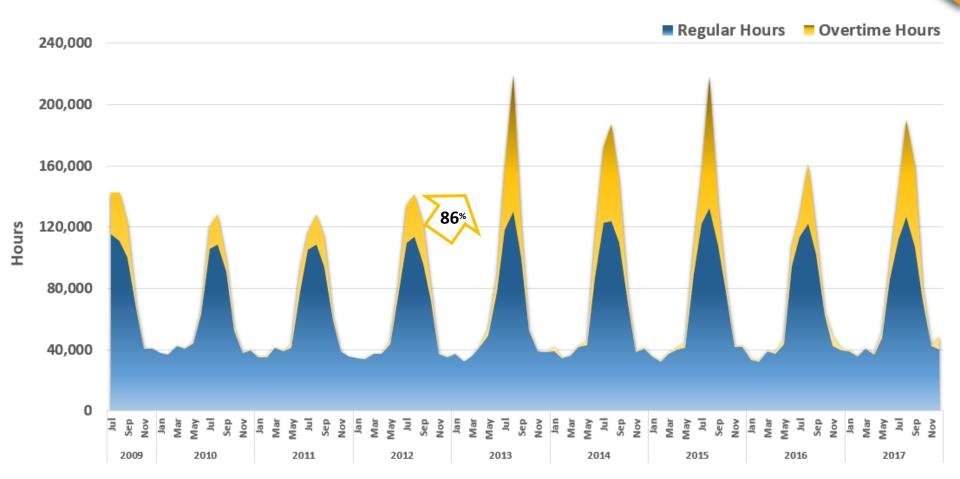






Fire Protection Related Hours All ODF Employees



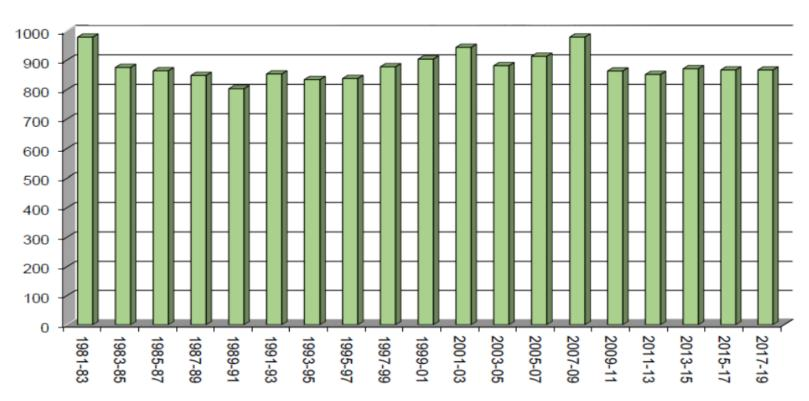


AGENDA ITEM A
Attachment 5
Page 12 of 15

Full Time Equivalents (FTE)



FULL TIME EQUIVALENTS (FTE) 1981-2017 LEGISLATIVELY APPROVED FTE AND 2017-19 LEGISLATIVELY ADOPTED BUDGET FTE OF 867.30



AGENDA ITEM A
Attachment 5
Page 13 of 15





\$13 Million: Permanent Positions (55 FTE) Across all Agencies Programs (Top Priority)

Capacity to address increased wildfire workload and sustain other core business functions. Note: the bullets below detail positions by function/division and are not in priority order.

- 9 FTE Agency Administration Support Functions
- 10 FTE State Forests Response and Good Neighbor Authority
- 14 FTE Private Forests Urban Interface & Recovery
- 22 FTE Fire Protection Financials, Prevention, Training, Aviation, South Fork

\$4.2 Million: Cessna Grand Caravan EX Multi-Mission Aircraft

One time purchase, includes forward looking infrared technology

\$2.1 Million: Training all Agency Employees

\$5.7 Million: Additional Severity

<u>Annually</u>: \$500,000 Local Contracting, \$500,000 1 Helitac (4 seasonal FTE), \$500,000 2 SEATS

(.5 seasonal FTE), \$1.3 Million for one Next Generation Tanker to replace existing Tanker

\$1.8 Million: 20 person Agency Fire Crew (10.4 Seasonal FTE)

\$26.8 Million: Total Biennial Request

